



Table of contents

Local Government Elections in Tasmania Report on the 2002 Hobart City Council Election List of Councillors (Aldermen) following the 2002 elections Councillor (Aldermen) results Lord Mayor and Deputy Lord Mayor results

Local Government Elections in Tasmania

Every second (even) year elections are held in all 29 councils for the positions of mayor and deputy mayor and half the councillor positions. Where required, by-elections are held concurrently for vacancies that have occurred since the last elections.

The Tasmanian Electoral Office (TEO) supervises the conduct of elections in accordance with the *Local Government Act* 1993. Elections by postal ballot have been held in 1994, 1996, 1999 (deferred from 1998), 2000 and 2002, with the next elections due in October 2004.

Since 2000 mayors and deputy mayors are elected directly by the electors in each municipal area.

Candidate information booklets and complete election results for the state are available from the TEO and are posted on the TEO website www.electoral.tas.gov.au.

2002 Election timetable	
Notice of election published	Saturday 14 September
Electoral rolls closed	6 pm Thursday 19 September
Nomination period	23 September— 12 noon on 2 October
Nominations closed	12 noon Wednesday 2 October
Nominations announced &	
draw for ballot paper positions	12 noon Thursday 3 October
Ballot material delivered to electors	15–18 October
Polling period	15–29 October
Close of poll	10 am Tuesday 29 October

Casual vacancies

Casual vacancies are filled by recount where possible, unless the vacancy occurs within 6 months of a forthcoming election. Only unelected candidates from the relevant election may contest a recount. A candidate elected at a recount serves until the next council election. If a recount is not possible, a by-election is held—with the candidate elected to serve for the remainder of the term of office of the original councillor.

Elector polls

A council may hold an elector poll on any issue it determines. It may also be required to hold an elector poll following petitions from electors in accordance with Part 6 of the Act. A council is not bound by the result of an elector poll.

Electoral system

Voting in Tasmanian local government elections is not compulsory.

Elections for councillor positions are conducted using a system modelled on the Hare-Clark method of proportional representation used in Tasmanian House of Assembly elections.

Mayoral and deputy mayoral elections use a preferential system similar to that used for Tasmanian Legislative Council and Federal House of Representatives elections.

Report on the 2002 Hobart City Council Election

Elections were held for the positions of Mayor and Deputy Mayor for 2 year terms and 6 Councillors (Aldermen) for 4 year terms.

35 919 Hobart City electors were enrolled for the 2002 elections, comprising 34 211 (95.24%) from the State House of Assembly roll and 1708 (4.76%) from the General Manager's roll.

51.59% of Hobart City electors returned their ballot papers in comparison with 57.48% statewide.

Candidates at the 2002 elections

	Lord Mayor		Councillors (Aldermen)					
	FREEMAN, John	Sandy Bay	★	ARCHER, Lyn*	Sandy Bay			
*	VALENTINE, Rob*	New Town		BARNES, Margaret	Lower Sandy Bay			
			*	BRISCOE, Jeff*	West Hobart			
				BURNET, Helen	North Hobart			
	Deputy Land Mayor			CAMERON-TUCKER, Rodney	Sandy Bay			
	Deputy Lord Mayor			CHANDLER, Debra	Lenah Valley			
	ARCHER, Lyn	Sandy Bay	★	CHRISTIE, Ron	Sandy Bay			
	CHRISTIE, Ron	Sandy Bay		DONNELLY, Peter	Sandy Bay			
	HAIGH, Darlene	Lenah Valley		HALL, Rebecca	South Hobart			
\star	RUZICKA, Eva	Fern Tree		HARVEY, Bill	Sandy Bay			
			★	HAYES, Eric*	Sandy Bay			
	\star denotes elected can	lidate	★	HINES, Mat	South Hobart			
	* denotes seeking re-e	election		JAMES, Barry	Sandy Bay			
				MOORE, Sharon	Fern Tree			
				REARDON, Dale	Battery Point			

Hobart City Councillors following the 2002 elections

Lord Mayor

term ends 2002 VALENTINE Rob

Deputy Lord Mayor

term ends 2002 RUZICKA Eva

12 Councillors (Aldermen)

★ RUZICKA, Eva*

term ends 2006 RUZICKA Eva ARCHER Lyn HAYES Eric BRISCOE Jeff CHRISTIE Ron HINES Mat term ends 2004 VALENTINE Rob FREEMAN John ZUCCO Marti HAIGH Darlene SEXTON Peter Thomas JONES Patsy

Fern Tree

Hobart City Council

Polling closed at 10am 29th October 2002

Number to be elected: 6

Returning Officer: Mr Graham Hyde

Electors enrolled: 35919 Declarations returned: 18529 Response: 51.59%

		Candidates										
		Archer	Barnes	Briscoe	Burnet	Cameron-Tucker	Chandler	Christie	Donnelly	Hall	Harvey	Hayes
Count 1	Total	2874.00	489.00	1442.00	947.00	363.00	403.00	1477.00	957.00	530.00	518.00	1498.00
Count 2	Votes Transferred		63.26	128.42	73.07	32.44	131.15	91.61	48.53	61.07	37.08	88.61
Count 3	Progress totals	2874.00	552.26	1570.42	1020.07	395.44	534.15	1568.61	1005.53	591.07	555.08	1586.61
	Votes Transferred	-332.00	13.63	67.80	8.31	14.32	10.05	59.26	19.98	11.32	8.31	82.24
Count 4	Progress totals	2542.00	565.89	1638.22	1028.38	409.76	544.20	1627.87	1025.51	602.39	563.39	1668.85
	Votes Transferred		33.00	32.00	24.00	29.00	16.00	39.00	33.00	35.00	17.00	50.00
Count 5 to 7	Progress totals	2542.00	602.37	1674.21	1053.47	440.31	563.42	1670.89	1061.56	640.18	581.94	1723.93
	Votes Transferred		18.00	56.00	22.00	-392.00	25.00	58.00	52.00	24.00	20.00	60.00
Count 8 to 10	Progress totals	2542.00	620.98	1739.48	1077.56	0.00	593.93	1735.35	1119.89	665.61	604.35	1789.80
	Votes Transferred		17.00	15.00	123.00	-	19.00	10.00	6.00	34.00	86.00	15.00
Count 11 to 13	Progress totals	2542.00	646.73	1759.14	1212.60		615.95	1747.71	1127.21	708.24	697.46	1806.73
	Votes Transferred		78.00	42.00	66.00	-	-463.00	36.00	27.00	73.00	38.00	34.00
Count 14 to 16	Progress totals	2542.00	744.33	1820.15	1299.92		0.00	1796.45	1171.67	800.15	742.88	1855.11
	Votes Transferred		34.00	92.00	27.00			87.00	78.00	47.00	22.00	184.00
Count 17 to 19	Progress totals	2542.00	785.35	1919.15	1328.58			1896.90	1258.13	852.39	767.35	2052.02
	Votes Transferred		45.00	61.00	227.00			23.00	24.00	49.00	-701.00	44.00
Count 20 to 22	Progress totals	2542.00	837.22	1988.68	1568.69			1924.94	1287.14	907.37	0.00	2101.33
	Votes Transferred		-714.00	105.00	170.00			81.00	89.00	115.00	-	79.00
Count 23 to 25	Progress totals	2542.00	0.00	2110.96	1764.28			2017.24	1389.08	1049.47		2193.75
	Votes Transferred		-	126.00	280.00			94.00	111.00	-907.00	-	108.00
Count 26 to 28	Progress totals	2542.00		2253.04	2098.41			2124.28	1515.58	0.00		2319.43
	Votes Transferred			360.00	148.00			273.00	-1377.00			426.00
Count 29	Progress totals	2542.00		2613.04	2246.41			2397.28	138.58			2745.43
	Votes Transferred				26.44			38.17	-106.85			
Count 30 to 31	Progress totals	2542.00		2613.04	2277.12			2450.58	0.00			2745.43
	Votes Transferred				30.08			101.23				-203.43
Count 32	Progress totals	2542.00		2613.04	2307.20			2551.81				2542.00
	Votes Transferred		_	-71.04	26.44						_	
Count 33	Progress totals	2542.00		2542.00	2333.64			2551.81				2542.00

Declarations rejected: 217 Declarations admitted: 18312 Rejection rate: 1.17%

Ballot paper adjustment: 5 Total ballot papers: 18307 Formal Votes: 17788 Informal ballot papers: 519 Informality rate: 2.83%

Quota= 2542

		Candidates	5
Hines	James	Moore	Reardon

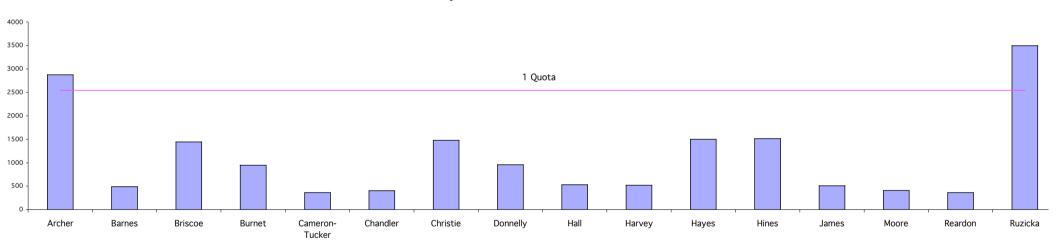
Loss (Gain) by fraction Exhausted

Total Votes

Remarks

1513.00	510.00	409.00	363.00	3495.00	0.00	0.00	17788 Ruzicka elected 1, Archer elected 2
83.43	35.72	50.99	27.54	-953.00	0.00	0.08	Ruzicka's surplus distributed
1596.43	545.72	459.99	390.54	2542.00	0.00	0.08	17788
7.04	13.51	7.73	8.43		0.00	0.07	Archer's surplus distributed
1603.47	559.23	467.72	398.97	2542.00	0.00	0.15	17788 Reardon excluded
19.00	25.00	11.00	-363.00		0.00	0.00	Reardon's votes distributed
1623.90	587.25	480.31	0.00	2542.00	0.00	0.26	17788 Reardon fully excluded, Cameron-Tucker excluded
13.00	29.00	15.00			0.00	0.00	Cameron-Tucker's votes distributed
1640.46	619.65	496.58		2542.00	0.00	0.36	17788 Cameron-Tucker fully excluded, Moore excluded
105.00	5.00	-435.00			0.00	0.00	Moore's votes distributed
1756.00	625.80	0.00		2542.00	0.00	0.43	17788 Moore fully excluded, Chandler excluded
36.00	33.00				0.00	0.00	Chandler's votes distributed
1807.14	665.68			2542.00	0.00	0.52	17788 Chandler fully excluded, James excluded
30.00	-602.00				1.00	0.00	James' votes distributed
1842.30	0.00			2542.00	1.27	0.56	17788 James fully excluded, Harvey excluded
226.00					2.00	0.00	Harvey's votes distributed
2083.85				2542.00	4.19	0.59	17788 Harvey fully excluded, Barnes excluded
72.00					3.00	0.00	Barnes' votes distributed
2170.51				2542.00	8.11	0.60	17788 Barnes fully excluded, Hall excluded
168.00					20.00	0.00	Hall's votes distributed
2358.38				2542.00	34.28	0.60	1788 Hall fully excluded, Donnelly excluded
120.00					50.00	0.00	Donnelly's votes distributed
2478.38				2542.00	84.28	0.60	1788 Hayes elected 3, Briscoe elected 4, Donnelly partially excluded
18.81					23.45	-0.02	Donnelly's votes distributed
2500.54				2542.00	116.74	0.55	17788 Donnelly fully excluded
23.87					48.23	0.02	Haye's surplus distributed
2524.41				2542.00	164.97	0.57	17788 Christie elected 5
18.54					26.04	0.02	Briscoe's surplus distributed
2542.95				2542.00	191.01	0.59	17788 Hines elected 6

Ruzicka



Hobart City Councillor 2002 First Preferences

Hobart City Council

Polling closed at 10am 29th October 2002 Returning Officer: Mr Graham Hyde

Lord Mayor

Declarations admitted: 18312 Ballot paper adjustment: 0 Total ballot papers: 18312 Formal votes: 18120 Informal ballot papers: 192 Informality rate: 1.05%

		Candid Freeman	ates Valentine	Exhausted Votes	Total Votes	Absolute Majority	Remarks
Count 1	Total	4768	13352	0	18120	9157	Valentine elected

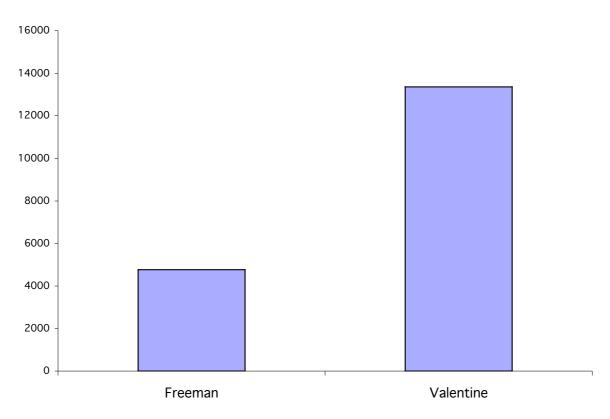
Hobart City Council

Polling closed at 10am 29th October 2002 Returning Officer: Mr Graham Hyde

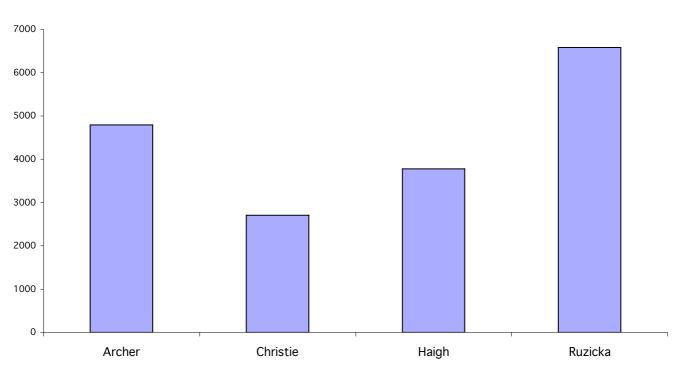
Deputy Lord Mayor

Declarations admitted: 18312 Ballot paper adjustment: 5 Total ballot papers: 18307 Formal votes: 17862 Informal ballot papers: 445 Informality rate: 2.43%

			Candid	ates					
	-	Archer	Christie	Haigh	Ruzicka	Exhausted Votes	Total Votes	Absolute Majority	Remarks
Count 1	- Total	4795	2706	3778	6583	0	17862	8932	
Count 2	Votes transferred	941	-2706	528	843	394		С	hristie excluded
	Progress totals	5736	0	4306	7426	394	17862	8735	
Count 3	Votes transferred	1996		-4306	1745	565			
	Progress totals	7732		0	9171	959	17862	8452 R	uzicka elected



Hobart City Council Mayor 2002 First Preferences



Hobart City Deputy Lord Mayor 2002 First Preferences